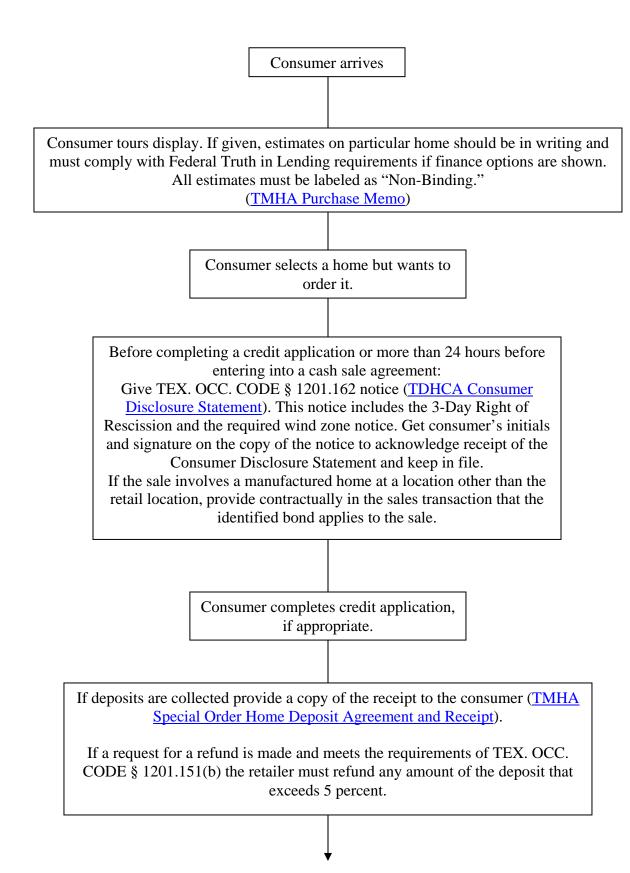
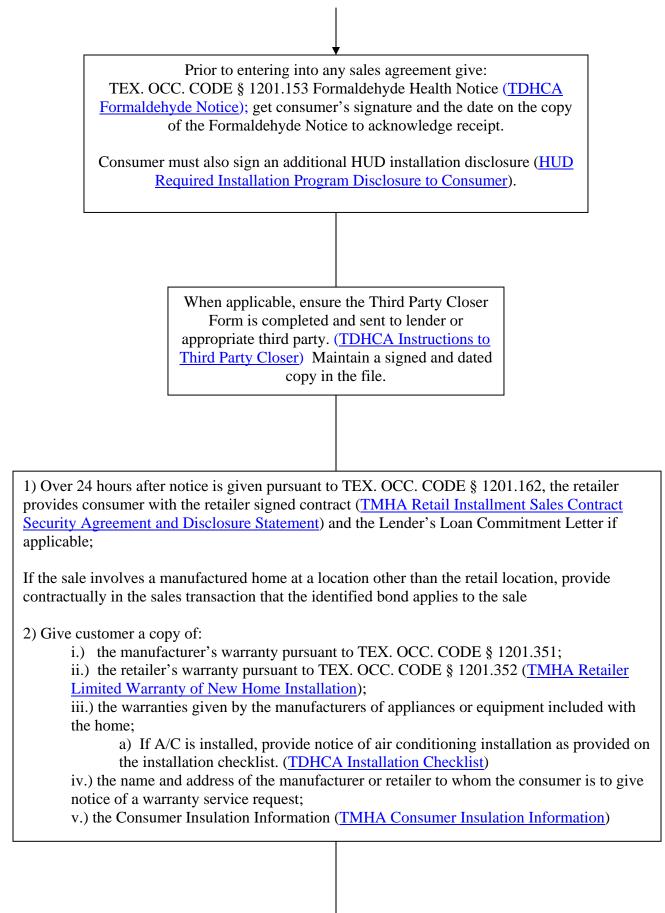
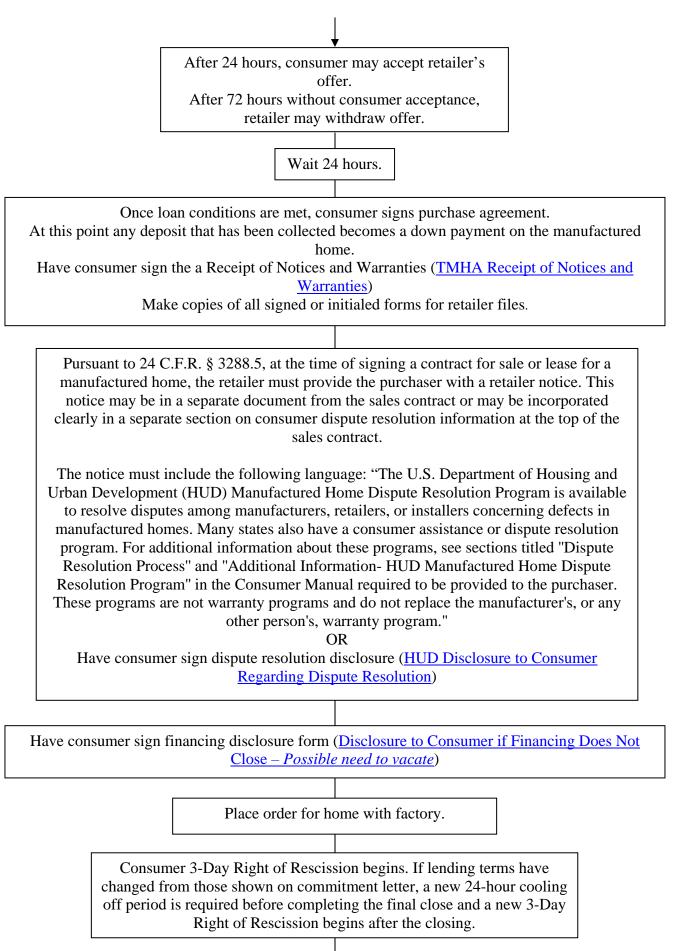
## FLOW CHART FOR SPECIAL ORDER HOME SALES







╈

Retailer/Installer may choose to, (1) identify site, (2) arrange for mover and installer, (3) contact utility companies, and (4) complete site preparation.

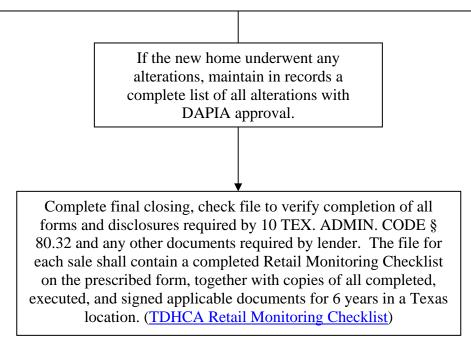
 Send package to lender with applicable documents, if financed; and
Send completed application for Statement of Ownership and Location (SOL) to TDHCA not later than the 60<sup>th</sup> day after the date of the retail sale (<u>TDHCA SOL Application</u>). For new home SOL applications, you must include the manufacturer's Certificate of Origin.

1) Install Home

2) Send completed Notice of Installation (TDHCA Notice of Installation-Form T) and appropriate fee, not later than the  $7^{\text{th}}$  day ( $3^{\text{rd}}$  day for probationary installers) after installation is completed to TDHCA. Maintain a copy in the file.

3) For new home sales, send to the manufacturer the Manufactured Home Information Card and maintain in records the date the information card was mailed.

4) Make sure installation warranty is provided to consumer pursuant to TEX. OCC. CODE § 1201.361.



PLEASE NOTE: All documents signed by consumer must be dated and the original or a copy must be kept in the file for no less than six years after the date of sale.